Summit X450a Series



The Summit X450a series is based on Extreme Networks® revolutionary ExtremeXOS operating system. ExtremeXOS modular OS is highly resilient and provides continuous uptime, manageability and operational efficiency. Each Summit X450a switch offers the same high-performance, non-blocking hardware technology used on Extreme Networks BlackDiamond® 8800 series, in the Extreme Networks tradition of simplifying network deployments through the use of common hardware and software throughout the network.

The flexible and scalable Summit X450a switch is an ideal aggregation switch for traditional small core enterprise networks. The Summit X450a series is a perfect first level aggregation device for DSLAMs at a local central office before traffic is passed on to the Extreme Networks BlackDiamond 8810 core switch with 8900-xl series modules at the Point of Presence (POP) where traffic is managed and connected to service networks.

The versatile Summit X450a switch provides high-density gigabit plus optional 10 Gigabit Ethernet ports in a compact 1RU format, supporting a full range of Layer 2 to Layer 4 functionalities on every port to allow high productivity. Optional redundant power supplies are available for each switch to protect against power anomalies, providing a continuous operational network.

Target Applications

- Aggregation switch in a traditional three tiered network that requires high availability and ExtremeXOS advanced features
- DSLAM aggregation, active Ethernet access or access aggregation device in a Carrier Ethernet network
- Access or access aggregation switch in a business
 E-Line or E-LAN over VPLS network
- Top-of-Rack switch in a data center deploment
- Interconnect switch providing low latency connections for High Performance Cluster Computing (HPCC)
- · Core switch for a small network



Summit® X450a series—The scalable advanced aggregation switch with the revolutionary modular operating system, ExtremeXOS®.

Voice-Class Availability

- Modular ExtremeXOS Operating System (OS)
- Ethernet Automatic Protection Switching (EAPS) resiliency protocol
- SummitStack[™] and SummitStack-V highly available stacking support

Advanced Features Offer Versatile Deployment

- High bandwidth, non-blocking architecture for demanding edge applications
- High density gigabit ports with optional 10 gigabit uplinks that provide high-performance aggregation
- Advanced routing protocols such OSPF, BGP and multicast for an efficient and productive small network core
- Exceptional Quality of Service (QoS) with advanced traffic management capabilities for triple play services in Carrier Ethernet networks

Comprehensive Security

- User authentication, host integrity enforcement and Identity Management
- Universal Port dynamic security profile to provide fine granular security policies in the network
- Threat detection and response instrumentation to react to network intrusion with CLEAR-Flow Security Rules Engine
- Harden the network infrastructure with Denial of Service (DoS) protection and IP security against man-in-the-middle and DoS attacks
- Common Criteria EAL3+ Certification



Voice-Class Availability

Powered by the ExtremeXOS, Summit X450a supports process recovery and application upgrades without the need for a system reboot. Summit X450a provides the high network availability required for converged applications.

Modular Operating System for Non-Stop Operation

Preemptive Multitasking and Protected Memory

The Summit X450a series switch allows each of many applications—such as Open Shortest Path First (OSPF) and Spanning Tree Protocol (STP)—to run as separate OS processes that are protected from each other. This drives increased system integrity and inherently protects against DoS attacks.

Process Monitoring and Restart

ExtremeXOS dramatically increases network availability using process monitoring and restart. Each independent OS process is monitored in real time. If a process becomes unresponsive or stops running, it can be automatically restarted.

Loadable Software Modules

The modular design of ExtremeXOS allows the upgrading of individual software modules, should this be necessary, leading to higher availability in the network (see Figure 1).

High Availability Network Protocols

Ethernet Automatic Protection Switching (EAPS)

EAPS allows the IP network to provide the level of resiliency and uptime that users expect from their traditional voice network. EAPS is more adaptable than Spanning Tree or Rapid Spanning Tree protocols and offers sub-second (less than 50 milliseconds) recovery that delivers consistent failover regardless of the number of VLANs, network nodes or network topology. Since EAPS allows the network to recover almost transparently, Voice-over-IP calls will not drop and digital video feeds will not freeze or pixelize in most situations.

Spanning Tree/Rapid Spanning Tree Protocols

The Summit X450a series supports Spanning Tree (802.1D), Per VLAN Spanning Tree (PVST+), Rapid Spanning Tree (802.1w) and Multiple Instances of Spanning Tree (802.1s) protocols for Layer 2 resiliency.

Software-Enhanced Availability

Software-enhanced availability allows users to remain connected to the network even if part of the network infrastructure is down. The Summit X450a series continuously checks for problems in the uplink connections using advanced Layer 3 protocols such as OSPF, VRRP and Extreme Standby Router Protocol™ (ESRP, supported in Layer 2 or Layer 3), and dynamically routes traffic around the problem.

Equal Cost Multipath

Equal Cost Multipath (ECMP) routing allows uplinks to be load balanced for performance and cost savings while also supporting redundant failover. If an uplink fails, traffic is automatically routed to the remaining uplinks and connectivity is maintained.

Link Aggregation (802.3ad)

Link aggregation allows trunking of up to eight links on a single logical connection, for up to 20 Gigabits per Second (Gbps) of redundant bandwidth per logical connection.

Multi-Switch LAG (M-LAG)

M-LAG can address bandwidth limitations and improve network resiliency, in part by routing network traffic around bottlenecks, reducing the risks of a single point of failure, and allowing load balancing across multiple switches.

Voice-Grade Stacking with SummitStack

The Summit X450a series offers dual stacking interfaces to provide high-speed 40 Gbps stacking bandwidth. SummitStack stacking architecture is designed to support converged services such as VoIP and video by its highly available, rapid failover capability with n-1 master redundancy, distributed Layer 2 and Layer 3 switching, link aggregation across the stack and distributed uplinks. The 40 Gbps SummitStack supports up to eight units in a stack, including any mix of Summit X460, X480, X650, X450a, X450e, and X250e running the same version of ExtremeXOS. It provides sub-second failover for path failure and hitless master/backup failover along with hitless protocol support such as OSPF graceful restart and Network Login user authentication. The Summit X450a switch provides chassis-like management and availability with its SummitStack stacking technology (see Figure 2).



Voice-Class Availability

SummitStack-V-Flexible Stacking Over 10 Gigabit Ethernet

SummitStack-V capability utilizes 10 GbE ports as stacking ports, enabling the use of standard cabling and optics technologies used for 10 GbE such as XFP, SFP+, 10GBASE-T and XENPAK.

SummitStack-V provides long-distance stacking connectivity of up to 40 km while reducing the cable complexity of implementing a stacking solution. SummitStack-V enabled 10 GbE ports must be physically direct-connected. SummitStack-V is compatible with Summit X450e, X450a, X460, X480, X650 and X670/X670V switches running the same version of ExtremeXOS.

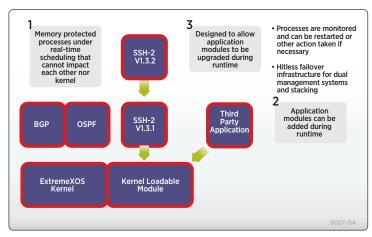


Figure 1: ExtremeXOS Modular Design




Figure 2: SummitStack Stacking Architecture



Advanced Features Offer Versatile Deployment

Combining superior resiliency, comprehensive security, and nonblocking performance, the Summit X450a switch is the cornerstone of a high-performance network. Summit X450a series provides a high bandwidth, non-blocking architecture with tri-speed copper Gigabit Ethernet ports for demanding Top-of-Rack data center applications. With optional 10 gigabit trunks, Summit X450a switches connect to gigabit edge devices and provide a high-performance aggregation layer in a traditional three-tier LAN. For Carrier Ethernet networks, Summit X450a switches deliver exceptional QoS and traffic management capabilities.

High Bandwidth, Non-Blocking Architecture for Demanding Edge Applications

When deployed as an access switch, Summit X450a, with its modular 10 gigabit integrated fiber ports, provides the bandwidth required by the most demanding applications. With more than 20 gigabits of uplink capacity, uplink bandwidth bottlenecks are eliminated. Providing line-rate throughput and supporting jumbo frames up to 9,216 bytes, Summit X450a allows transfers to be completed in minimal time.

High Density Gigabit Ports with Optional 10 Gigabit Uplinks

The Summit X450a switches provide ideal performance and functionalities for the aggregation layer. They eliminate the need to funnel traffic through a low bandwidth gigabit trunk by providing non-blocking 10 gigabit links to the core. As an option module, Summit X450a provides a variety of choices for 10 Gigabit Ethernet uplinks: dual port 10GBASE-T for UTP connectivity, dual port SFP+ for fiber and passive copper connectivity and dual port XFP.

Link Redundancy Protocols

Aggregation switches are located in the network crossroads with high-density traffic from many users. Because of its location, every connection to and from an aggregation switch must be redundant in order to allow a safe failover of traffic to a secondary path in case of link or device failure. The Summit X450a series offers superior link redundancy features that provide a highly available aggregation layer.

For example, where voice-grade resiliency is required, EAPS allows links to failover rapidly so that voice call sessions are not dropped. Other link resiliency features include OSPF, ECMP and VRRP, providing standards-based Layer 3 dual homing, Extreme Standby Router Protocol (ESRP) that offers dual homing at both Layer 2 and Layer 3, and a unique software redundant port that does not require any loop detection protocol and is easy to configure.

Advanced Routing Capabilities for Small Network Core

Supporting core deployments requires full protocol support. Summit X450a switches support advanced protocols for an efficient and productive small network core. The switches provide static, RIP and Edge-OSPF protocols with policy-based routing capabilities. An optional ExtremeXOS core license extends the feature set to include other important core functions such as:

- Full OSPF for much greater extensibility than RIP can provide
- BGP for inter-autonomous system forwarding
- PIM, sparse and dense modes for routing of multicast streams
- IPv6 hardware forwarding with OSPFv3
- IPv6 tunnels, IPv6-to-IPv4 translation, and IPv6 multicast discovery for extensive IPv6 support

Supports Virtualized Data Centers

Summit X450a switches also support Direct Attach™, which eliminates the virtual switch layer, simplifying the network and improving performance. Direct Attach enables data center simplification by reducing network tiers from 4 or 5 tiers to just 3 or 2 tiers, depending on the size of the data center. To further enhance data center operations, Summit X450a switches support XNV™ (ExtremeXOS Network Virtualization), which is a set of software modules for the ExtremeXOS based switching product portfolio, and is available via the Data Center Feature Pack for Extreme Networks Ridgeline™, a network and service management application. XNV brings insight, control and automation for highly virtualized data centers to the network.

Exceptional Policy-Based QoS and Traffic Management for Triple Play Services

The Summit X450a series provides eight hardware queues per port to support granular traffic classification, and up to 2,048 centralized ACLs per 24-port block that can use information from Layers 1 – 4 to prioritize and meter incoming packets at line-rate. When metering traffic, the switches can drop out-of-spec traffic or flag it for later action. To expedite upstream traffic handling, a packet's classification can be



Advanced Features Offer Versatile Deployment

carried forward with Layer 2 (802.1p) and Layer 3 (DiffServ) markings. Summit X450a provides advanced traffic management features that support the high quality triple play of voice, video and data services.

Summit X450a switches support Extreme Networks vMAN tag stacking mechanism, which is compliant with the IEEE 802.1ad Provider Bridges standard. vMAN allows service providers to aggregate subscribers by using stacked Q-tags.

Summit X450a switches provide low latency and hardware-based support for multicast traffic, making them excellent solutions for IPTV deployment over Carrier Ethernet infrastructures. The DC-powered version of Summit X450a switches provides an internal DC PSU and an optional redundant PSU and can be deployed in a POP where AC is not available.



Comprehensive Security Management

Implementing a secure network means providing protection at the network perimeter as well as the core. Summit X450a switches use advanced security functions in protecting your network from known or potential threats.

User Authentication and Host Integrity Checking

Network Login and Dynamic Security Profile

Summit X450a series switches support a comprehensive range of Network Login options by providing an 802.1x agent-based approach, a Web-based (agent-less) login capability, and a MAC-based authentication model. With these modes of Network Login, only authorized users and devices can connect to the network and be assigned to the appropriate VLAN. The Universal Port feature available in Summit X450a lets you implement Dynamic Security Profiles with Network Login and allows you to implement fine-grained and robust security policies. Upon authentication, the switch can load dynamic ACL/QoS profiles for a user or group of users to deny/allow access to the application servers or segments within the network.

Multiple Supplicant Support

Converged network designs often involve the use of shared ports that represent a potential vulnerability in a network. Multiple supplicant capabilities on a switch allow it to uniquely recognize and apply the appropriate policies for each user or device on a shared port.

Media Access Control (MAC) Lockdown

MAC security allows the lockdown of a port to a given MAC address and limiting the number of MAC addresses on a port. This can be used to dedicate ports to specific hosts or devices such as VoIP phones or printers, and avoid abuse of the port—a capability that can be especially useful in environments such as hotels. In addition, an aging timer can be configured for the MAC lockdown, protecting the network from the effects of attacks using (often rapidly) changing MAC addresses.

IP Security

ExtremeXOS IP security framework protects the network infrastructure, network services such as DHCP and DNS, and host computers from spoofing and man-in-the-middle attacks. It also protects the network from statically configured and/or spoofed IP addresses. It builds an external trusted database of MAC/IP/port bindings so you know where traffic from a specific address comes from for immediate defense.

Identity Manager

Identity Manager allows network managers to track users who access their network. User identity is captured based on NetLogin authentication, LLDP discovery and Kerberos snooping. ExtremeXOS uses the information to then report on the MAC, VLAN, computer hostname, and port location of the user. Further, Identity Manager can create both roles and policies, and then bind them together to create role-based profiles based on organizational structure or other logical groupings, and apply them across multiple users to allow appropriate access to network resources. In addition, support for Wide Key ACLs further improves security by going beyond the typical source/destination and MAC address as identification criteria access mechanism to provide filtering capabilities.

Host Integrity

Host integrity checking keeps infected or non-compliant machines off the network. Summit X450a series support a host and endpoint integrity solution that is based on a model promoted by the Trusted Computing Group.

Threat Detection and Response

CLEAR-Flow Security Rules Engine

CLEAR-Flow Security Rules Engine provides first order threat detection and mitigation, and mirrors traffic to appliances for further analysis of suspicious traffic in the network.

sFlow

sFlow® is a sampling technology that provides the ability to sample application level traffic flows on all interfaces simultaneously.

Port Mirroring

To allow threat detection and prevention, Summit X450a switches support many-to-one and one-to-many port mirroring. This allows the mirroring of traffic to an external network appliance such as an intrusion detection device for trend analysis or for utilization by a network administrator for diagnostic purposes. Port mirroring can also be enabled across switches in a stack.



Comprehensive Security Management

Line-Rate ACLs

ACLs are one of the most powerful components used in controlling network resource utilization as well as protecting the network. The Summit X450a series supports up to 2,048 centralized ACLs per 24-port block based on Layer 2, 3 or 4 header information such as the MAC or IP source/destination address. ACLs are used for filtering the traffic, as well as classifying the traffic flow to control bandwidth, priority, mirroring, and policy-based routing/switching.

Denial of Service Protection

Summit X450a effectively handles DoS attacks. If the switch detects an unusually large number of packets in the CPU input queue, it will assemble ACLs that automatically stop these packets from reaching the CPU. After a period of time, these ACLs are removed and reinstalled if the attack continues. ASIC-based LPM routing eliminates the need for control plane software to learn new flows, allowing more network resilience against DoS attacks.

Secure and Comprehensive Network Management

As the network becomes a foundation of the enterprise application, network management becomes an important piece of solution. Summit X450a supports comprehensive network management through Command Line Interface (CLI), SNMP v1, v2c, v3, and the embedded XML-based web user interface, ExtremeXOS ScreenPlay™. With a variety of management options and consistency across other Extreme Networks modular and stackable switches, Summit X450a series switches provide ease-of-management for demanding converged applications.

Extreme Networks has developed tools that simplify and help in efficiently managing your network. Ridgeline network and service management provides fault, configuration, accounting, performance and security functions, allowing more effective management of Extreme Networks products, solutions and third-party devices, in a converged network.

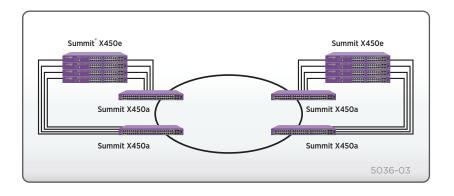
For carrier networks, Ridgeline enables the shift from reactive circuit monitoring to proactive service management. The key features integrated into the Service Advisor Feature Pack unify service fulfillment, service assurance and service engineering to enable carriers to more effectively manage next-generation residential triple play, business Ethernet and Ethernet mobile backhaul services.



Target Applications

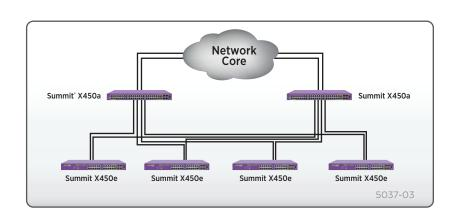
Small Network Core Switch

Summit X450a is ideal as a small network switch. The optional 10 gigabit ports are perfect for setting up a high bandwidth 10 gigabit backbone, or for aggregating multiple gigabit ports for inter-switch connectivity. All necessary core protocols are available, including BGPv4 and IPv6. With non-blocking performance, extensive DoS protection, Longest Prefix Match routing and superior traffic management features, Summit X450a has been designed from the ground up to be an ideal small core switch.



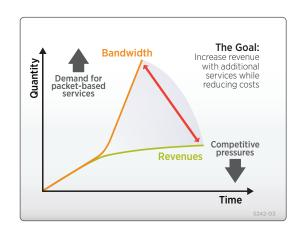
Traditional Aggregation Layer

Summit X450a is easily deployed as a technology upgrade to a traditional aggregation layer, bringing 10 gigabit uplinks and high availability. For copper and fiber deployments, a pair of Summit X450a switches provides redundant aggregation switching.



Carrier Ethernet Services

Summit X450a is an ideal service delivery platform for Carrier Ethernet networks. The advanced traffic management, resiliency and scalability features give it the flexibility to be deployed as an access switch or as an aggregation switch. By supporting both access and aggregation service delivery requirements, Summit X450a minimizes service providers' operational expenses.

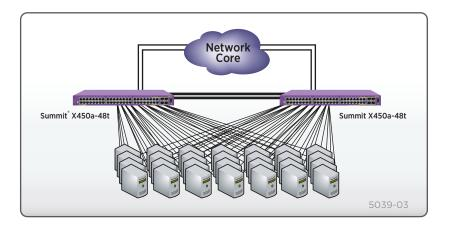




Target Applications

High-Performance Cluster Computing (HPCC)

HPCC consists of many servers working cooperatively to solve large computational problems. With the use of relatively inexpensive and compact 1RU servers, a significant amount of processing power can be cost-effectively packed into a relatively small footprint. Summit X450a series switches address the need for high-performance and cost-effective connectivity required for HPCC using gigabit and 10 Gigabit Ethernet as the interconnect technology.





Summit X450a-24x

General Specifications

Performance

- 128 Gbps switch fabric bandwidth
- 95.2 Mpps frame forwarding rate
- 9,216 Byte maximum packet size (Jumbo Frame)
- 128 load sharing trunks, up to 8 members per trunk
- 8 QoS queues/port
- 4,094 VLANs (Port, Protocol, IEEE 802.1Q)
- 2,048 centralized ACL rules per switch

Forwarding Tables

- Layer 2/MAC Addresses: 16K
- IPv4 LPM Entries: 12K
- IPv6 LPM Entries: 6K

Rate Limiting

- Ingress bandwidth policing/rate limiting per flow
- Egress bandwidth rate shaping per egress gueue and per port
- · Rate Limiting Granularity: 64Kbps
- Available Rate Limiters: 2,048 per 24-port bloc

Indicators

- Per port status LED including power status
- System Status LEDs: management, fan and power

Ports

- 24 ports 1000BASE-X SFP
- 4 ports 10/100/1000BASE-T (shared PHY with 4 1000BASE-X ports)

- 1 port Serial (control port)
- 110/100BASE-T out-of-band management port
- Per port status LED including power status

Option Slot

· Slot for XGM2 dual 10 gigabit option module

External Power Supply Support

• EPS-500

Physical Specifications

Dimensions

- Height: 1.73 Inches/4.4 cmWidth: 17.4 Inches/44.1 cm
- Depth: 15.3 Inches/38.9 cm
- Weight: 13.0 lbs/5.9 kg

Operating Specifications

Temperature

- Operating Temperature Range: 0° C to 40° C (32° F to 104° F)
- Operating Humidity: 10% to 93% relative humidity, non-condensing
- Operating Altitude: 0 3,000 meters (9,850 feet)
- Operational Shock (Half Sine): 30 m/s2 (3 g), 11ms, 60 Shocks
- Operational Random Vibration:
 3 500 MHz @ 1.5g rms

Storage & Transportation Conditions (Packaged)

 Transportation Temperature: -40° C to 70° C (-40° F to 158° F)

- Storage and Transportation Humidity: 10% to 95% RH, non-condensing
- Packaged Shock (Half Sine): 180 m/s2 (18 g), 6ms, 600 shocks
- Packaged Sine Vibration: 5 62 Hz @ Velocity 5mm/s, 62-500 Hz @ 0.2G
- Packaged Random Vibration: 5 20 Hz @ 1.0 ASD w/-3dB/oct. from 20-200 Hz
- 14 drops min on sides & corners @ 42" (<15 kg box)

Power & Acoustic Sound

- Voltage Input Range: 90 264V
- Nominal Input Ratings: 100~240V, 50/60 Hz, 1.5A
- Nominal Input Current: 1.0A @ 115V~ (lowline) 0.5A @ 230V~ (highline)
- Maximum In-Rush Current: 30A @ 115V/60 Hz, Max Load
- Efficiency: 80% with 60% 100% load
- Line Frequency Range: 47 63 Hz
- Nominal Frequency Range: 50 60 Hz
- Power Supply Input Socket: IEC 320 C14
- Power Cord Input Plug: IEC 320 C13
- Heat Dissipation: 80W (334 BTU/hr)
- Sound Power in accordance with EN 300 753 (10-1997)
- Sound Power: 62 dBA per ISO 7779
- Declared Sound Power: 6.4 belsA per ISO 7779 & ISO 9296
- Bystander Sound Pressure in accordance with NEBS GR-63 Issue 2
- Bystander Sound Pressure: 54 dBA right side @ .6 m

Summit X450a-24xDC

General Specifications

Performance

- 128 Gbps switch fabric bandwidth
- 95.2 Mpps frame forwarding rate
- 9,216 Byte maximum packet size (Jumbo Frame)
- 128 load sharing trunks, up to 8 members per trunk
- 8 QoS queues/port
- 4,094 VLANs (Port, Protocol, IEEE 802.1Q)
- 2,048 centralized ACL rules per switch

Forwarding Tables

- Layer 2/MAC Addresses: 16K
- IPv4 LPM Entries: 12K
- IPv6 LPM Entries: 6K

Rate Limiting

- Ingress bandwidth policing/rate limiting per flow
- Egress bandwidth rate shaping per egress queue and per port
- Rate Limiting Granularity: 64Kbps
- Available Rate Limiters: 2,048 per switch

Indicators

- Per port status LED including power status
- System Status LEDs: management, fan and power

Ports

- 24 ports 1000BASE-X SFP
- 4 ports 10/100/1000BASE-T (shared PHY with 4 1000BASE-X ports)
- 1 port Serial (control port)
- 110/100BASE-T out-of-band management port
- Per port status LED including power status

Option Slot

• Slot for XGM2 dual 10 gigabit option module

External Power Supply Support

EPS-150DC

Physical Specifications

Dimensions

- Height: 1.73 Inches/4.4 cm
- Width: 17.4 Inches/44.1 cm
- Depth: 15.3 Inches/38.9 cm
- Weight: 12.5 lbs/5.67 kg

Operating Specifications

Temperature

- Operating Temperature Range: 0° C to 40° C (32° F to 104° F)
- Operating Humidity: 10% to 93% relative humidity, non-condensing
- Operating Altitude: 0 3,000 meters (9,850 feet)

- Operational Shock (Half Sine): 30 m/s2 (3
- g), 11ms, 60 ShocksOperational Random Vibration:
 - 3 500 MHz @ 1.5g rms

Storage & Transportation Conditions (Packaged)

- Transportation Temperature: -40° C to 70° C (-40° F to 158° F)
- Storage and Transportation Humidity: 10% to 95% RH, non-condensing
- Packaged Shock (Half Sine):
 180 m/s2 (18 g), 6ms, 600 shocks
- Packaged Sine Vibration: 5-62 Hz @ Velocity 5mm/s, 62-500 Hz @ 0.2G
- Packaged Random Vibration: 5-20 Hz @ 1.0 ASD w/-3dB/oct. from 20-200 Hz
- 14 drops min on sides & corners @ 42" (<15 kg box)

Power & Acoustic Sound

- Voltage Input Range: -36 to -72V
- Nominal Input Ratings: -48VDC, 2.5A
- Input current: 2.5A @ -36 VDC
 1.25A @ -72VDC
- Inrush current: 40A peak maximum
- Input wire harness: Extreme PN 250088
- · Wire size: 14 AWG
- Connector on cable: TYCO PN 206060-1
- Heat Dissipation: 98W (334 BTU/hr)
- Bystander Sound Pressure: 54 dBA right side @ .6m

Summit X450a-24t

General Specifications

Performance

- 128 Gbps switch fabric bandwidth
- 95.2 Mpps frame forwarding rate
- 9,216 Byte maximum packet size (Jumbo Frame)
- 128 load sharing trunks, up to 8 members per trunk
- 8 QoS queues/port
- 4,094 VLANs (Port, Protocol, IEEE 802.1Q)
- 2,048 centralized ACL rules per switch

Forwarding Tables

- Layer 2/MAC Addresses: 16K
- IPv4 LPM Entries: 12K
- · IPv6 LPM Entries: 6K

Rate Limiting

- Ingress bandwidth policing/rate limiting per flow
- Egress bandwidth rate shaping per egress queue and per port
- · Rate Limiting Granularity: 64Kbps
- Available Rate Limiters: 2,048 per switch

Indicators

- Per port status LED including power status
- · System Status LEDs: management, fan and power

Ports

- 24 ports 10/100/1000BASE-T with auto-speed and auto-polarity
- · 4 ports SFP (shared PHY with 4 10/100/1000BASE-T ports)

- 1 port Serial (control port)
- 1 10/100BASE-T out-of-band management port
- · Per port status LED including power status

Option Slot

Slot for XGM2 dual 10 gigabit option module

External Power Supply Support

FPS-LD

Physical Specifications

Dimensions

- Height: 1.73 Inches/4.4 cm • Width: 17.4 Inches/44.1 cm
- Depth: 15.3 Inches/38.9 cm
- Weight: 13.8 lbs/6.24 kg

Operating Specifications

Temperature

- · Operating Temperature Range: 0° C to 40° C (32° F to 104° F)
- · Operating Humidity: 10% to 93% relative humidity, non-condensing
- Operating Altitude: 0 3,000 meters (9,850 feet)
- Operational Shock (Half Sine): 30m/s2 (3q). 11ms, 60 Shocks
- Operational Random Vibration: 3 - 500 MHz @ 1.5g rms

Storage & Transportation Conditions (Packaged)

- Transportation Temperature: -40° C to 70° C (-40° F to 158° F)
- Storage and Transportation Humidity: 10% to 95% RH, noncondensing

- Packaged Shock (Half Sine): 180m/s2 (18g), 6ms, 600 shocks
- Packaged Sine Vibration: 5 62 Hz @ Velocity 5mm/s, 62-500 Hz @ 0.2 G
- Packaged Random Vibration: 5 20 Hz @ 1.0 ASD w/-3dB/oct. from 20 - 200 Hz
- 14 drops min on sides & corners @ 42" (<15 kg box)

Power & Acoustic Sound

- Voltage Input Range: 90 264V
- Nominal Input Ratings: 100~240V, 50/60 Hz, 1.0A
- Nominal Input Current: 1.0A @ 115V~ (lowline) 0.5A @ 230V~ (highline)
- Maximum In-Rush Current: 30A @115V/60 Hz, Max Load
- Efficiency: 80% with 60% 100% load
- Line Frequency Range: 47 63 Hz
- Nominal Frequency Range: 50 60 Hz
- Power Supply Input Socket: IEC 320 C14
- Power Cord Input Plug: IEC 320 C13
- Heat Dissipation: 100W (341 BTU/hr)
- Sound Power in accordance with EN 300 753 (10-1997)
- Sound Power: 62 dBA per ISO 7779
- · Declared Sound Power: 6.4 belsA per ISO 7779 & ISO 9296
- Bystander Sound Pressure in accordance with NEBS GR-63 Issue 2
- Bystander Sound Pressure: 54 dBA right side @ .6 m

Summit X450a-24tDC

General Specifications

Performance

- 128 Gbps switch fabric bandwidth
- 95.2 Mpps frame forwarding rate
- 9,216 Byte maximum packet size (Jumbo Frame)
- 128 load sharing trunks, up to 8 members per trunk
- 8 QoS queues/port
- 4,094 VLANs (Port, Protocol, IEEE 802.1Q)
- 2,048 centralized ACL rules per switch

Forwarding Tables

- Layer 2/MAC Addresses: 16K
- IPv4 LPM Entries: 12K
- IPv6 LPM Entries: 6K

Rate Limiting

- · Ingress bandwidth policing/rate limiting per flow
- · Egress bandwidth rate shaping per egress queue and per port
- · Rate Limiting Granularity: 64 Kbps
- Available Rate Limiters: 2,048 per switch

Indicators

- · Per port status LED including power status
- System Status LEDs: management, fan and power

Ports

- 24 ports 10/100/1000BASE-T with auto-speed and auto-polarity
- 4 ports SFP (SFP, shared PHY with 4 10/100/1000BASE-T ports)
- 1 port Serial (control port)
- 110/100BASE-T out-of-band management
- Per port status LED including power status

Option Slot

Slot for XGM2 dual 10 gigabit option module

External Power Supply Support

EPS-150DC

Physical Specifications

Dimensions

- Height: 1.73 Inches/4.4 cm
- Width: 17.4 Inches/44.1 cm
- Depth: 15.3 Inches/38.9 cm Weight: 12.3 lbs/5.56 kg
- **Operating Specifications**

Temperature

- Operating Temperature Range: 0° C to 40° C (32° F to 104° F)
- Operating Humidity: 10% to 93% relative humidity, non-condensing

- Operating Altitude: 0 3,000 meters (9,850 feet)
- Operational Shock (Half Sine): 30m/s2 (3g), 11ms, 60 Shocks
- Operational Random Vibration: 3 - 500 MHz @ 1.5g rms

Storage & Transportation Conditions (Packaged)

- Transportation Temperature: -40° C to 70° C (-40° F to 158° F)
- Storage and Transportation Humidity: 10% to 95% RH, noncondensing
- Packaged Shock (Half Sine): 180m/s2 (18g), 6ms, 600 shocks
- Packaged Sine Vibration: 5 62 Hz @ Velocity 5mm/s, 62-500 Hz @ 0.2G
- Packaged Random Vibration: 5 20 Hz @ 1.0 ASD w/-3dB/oct. from 20 - 200 Hz
- 14 drops min on sides & corners @ 42" (<15kg box)

Power & Acoustic Sound

- Voltage Input Range: -36 to -72V
- Nominal Input Ratings: -48VDC, 2.0A
- Input current: 2.0A @ -36 VDC 1.0A @ -72 VDC
- Inrush current: 40A peak maximum
- Input wire harness: Extreme PN 250088 Wire size: 14 AWG
- · Connector on cable: TYCO PN 206060-1
- Heat Dissipation: 75W (369 BTU/hr)

Summit X450a-48t

General Specifications

Performance

- · 256 Gbps switch fabric bandwidth
- 130.9 Mpps frame forwarding rate
- 9,216 Byte maximum packet size (Jumbo Frame)
- 128 load sharing trunks, up to 8 members per trunk
- 8 QoS queues/port
- 4,094 VLANs (Port, Protocol, IEEE 802.1Q)
- 2,048 centralized ACL rules per 24-port block

Forwarding Tables

- Layer 2/MAC Addresses: 16K
- IPv4 LPM Entries: 12K
- IPv6 LPM Entries: 6K

Rate Limiting

- Ingress bandwidth policing/rate limiting per flow
- Egress bandwidth rate shaping per egress queue and per port
- Rate Limiting Granularity: 64 Kbps
- Available Rate Limiters: 2,048 per 24-port block

Indicators

- · Per port status LED including power status
- System Status LEDs: management, fan and power

Ports

- 48 ports 10/100/1000BASE-T with auto-speed and auto-polarity
- 4 ports SFP (shared PHY with 4 10/100/1000BASE-T ports)
- 1 port Serial (control port)
- 110/100BASE-T out-of-band management port
- Per port status LED including power status

Option Slot

• Slot for XGM2 dual 10 gigabit option module

External Power Supply Support

• EPS-500

Physical Specifications

Dimensions

- · Height: 1.73 Inches/4.4 cm
- Width: 17.4 Inches/44.1 cm
- Depth: 17.0 Inches/43.2 cm
- Weight: 15.8 lbs/7.14 kg

Operating Specifications

Temperature

- Operating Temperature Range: 0° C to 40° C (32° F to 104° F)
- Operating Humidity: 10% to 93% relative humidity, non-condensing
- Operating Altitude: 0 3,000 meters (9,850 feet)
- Operational Shock (Half Sine): 30m/s2 (3g), 11ms, 60 Shocks

Operational Random Vibration:
 3 - 500 MHz @ 1.5g rms

Storage & Transportation Conditions (Packaged)

- Transportation Temperature: -40° C to 70° C (-40° F to 158° F)
- Storage and Transportation Humidity: 10% to 95% RH, noncondensing
- Packaged Shock (Half Sine): 180m/s2 (18g), 6ms, 600 shocks
- Packaged Sine Vibration: 5 62 Hz @ Velocity 5mm/s, 62-500 Hz @ 0.2G
- Packaged Random Vibration: 5 20 Hz @ 1.0 ASD w/-3dB/oct. from 20 – 200 Hz
- 14 drops min on sides & corners @ 42" (<15kg box)

Power & Acoustic Sound

- Voltage Input Range: 90 264V
- Nominal Input Ratings: 100-240V, 50/60 Hz, 1.5A
- Nominal Input Current: 1.45 A @ 115V~ (lowline) 0.65A @ 230V~ (highline)
- Maximum In-Rush Current: 30A @115V/60 Hz, Max Load
- Efficiency: 80% with 60% 100% load
- Line Frequency Range: 47 63 Hz
- Nominal Frequency Range: 50 60 Hz
- Power Supply Input Socket: IEC 320 C14
- Power Cord Input Plug: IEC 320 C13
- · Heat Dissipation: 160W (512 BTU/hr)
- Sound Power in accordance with EN 300 753 (10-1997)

Summit X450a-48tDC

General Specifications

Performance

- · 256 Gbps switch fabric bandwidth
- 130.9 Mpps frame forwarding rate
- 9,216 Byte maximum packet size (Jumbo Frame)
- 128 load sharing trunks, up to 8 members per trunk
- 8 QoS queues/port
- 4,094 VLANs (Port, Protocol, IEEE 802.1Q)
- 2,048 centralized ACL rules per 24-port block

Forwarding Tables

- Layer 2/MAC Addresses: 16K
- IPv4 LPM Entries: 12K
- IPv6 LPM Entries: 6K

Rate Limiting

- Ingress bandwidth policing/rate limiting per flow
- Egress bandwidth rate shaping per egress queue and per port
- Rate Limiting Granularity: 64 Kbps
- Available Rate Limiters: 2,048 per 24-port block

Indicators

- Per port status LED including power status
- System Status LEDs: management, fan and power

Ports

- 48 ports 10/100/1000BASE-T with auto-speed and auto-polarity
- 4 ports SFP (shared PHY with 4 10/100/1000BASE-T ports)
- 1 port Serial (control port)
- 110/100BASE-T out-of-band management port
- Per port status LED including power status

Option Slot

• Slot for XGM2 dual 10 gigabit option module

External Power Supply Support

EPS-150DC

Physical Specifications

Dimensions

- Height: 1.73 Inches/4.4 cm
- Width: 17.4 Inches/44.1 cm
- Depth: 15.3 Inches/38.9 cm
- Weight: 15.5 lbs/7.03 kg

Operating Specifications

Temperature

- Operating Temperature Range: 0° C to 40° C (32° F to 104° F)
- Operating Humidity: 10% to 93% relative humidity, non-condensing
- Operating Altitude: 0 3,000 meters (9,850 feet)

- Operational Shock (Half Sine): 30m/s2 (3g), 11ms, 60 Shocks
- Operational Random Vibration:
 3 500 MHz @ 1.5g rms

Storage & Transportation Conditions (Packaged)

- Transportation Temperature: -40 °C to 70 °C (-40 °F to 158 °F)
- Storage and Transportation Humidity: 10% to 95% RH. noncondensing
- Packaged Shock (Half Sine): 180m/s2 (18g), 6ms, 600 shocks
- Packaged Sine Vibration: 5 62 Hz @ Velocity 5mm/s, 62 - 500 Hz @ 0.2G
 Packaged Random Vibration: 5 - 20 Hz @
- 1.0 ASD w/-3dB/oct. from 20 200 Hz14 drops min on sides & corners @ 42" (<15kg box)

Power & Acoustic Sound

- Nominal Input Ratings: -48VDC, 4.5A
- Voltage Input Range: -36 to -72 V
- Input current: 4.0A @ -36VDC, 2.0A @ -72VDC
- Inrush current: 40 A peak maximum
- Input wire harness: Extreme PN 250088
- Wire size: 14 AWG
- Connector on cable: TYCO PN 206060-1
- Bystander Sound Pressure: 54 dBA right side @ .6 m

All Summit X450a Series Switches

Regulatory/Safety

North American Safety of ITE

- UL 60950-1 1st Ed., Listed Device (U.S.)
- CSA 22.2#60950-1-03 1st Ed. (Canada)
- Complies with FCC 21CFR 1040.10 (U.S. Laser Safety)
- CDRH Letter of Approval (U.S. FDA Approval)

European Safety of ITE

- EN60950-1:2001+A11
- EN 60825-1+A2:2001 (Lasers Safety)
- TUV-R GS Mark by German Notified Body
- 2006/95/EC Low Voltage Directive

International Safety of ITE

- CB Report & Certificate per IEC 60950-1:2001 + National Differences
- AS/NZS 60950-1 (Australia/New Zealand)

EMI/EMC Standards

North America EMC for ITE

- FCC CFR 47 part 15 Class A (U.S.)
- ICES-003 Class A (Canada)

European EMC Standards

- EN 55022:2003 Class A
- EN 55024:A2-2003 Class A includes IEC 61000-4-2, 3, 4, 5, 6, 11
- EN 61000-3-2,8-2000(Harmonics)
- EN 61000-3-3 1995+A1:2001(Flicker)
- ETSI EN 300 386 v1.3.3, 2005-04 (EMC Telecommunications)
- 2004/108/EC EMC Directive

International EMC Certifications

- CISPR 22: 2005, Class A (International Emissions)
- CISPR 24:A2:2003 Class A (International Immunity)
- IEC/EN 61000-4-2:2001 Electrostatic Discharge, 8kV Contact, 15 kV Air, Criteria A
- EC/EN 61000-4-3:2002 Radiated Immunity 10V/m, Criteria A
- EC/EN 61000-4-4:2004 Transient Burst, 1 kV, Criteria A
- IEC/EN 61000-4-5:2001 Surge, 2 kV L-L, 2 kV L-G, Level 3, Criteria A
- IEC/EN 61000-4-6:2004 Conducted Immunity, 0.15-80 MHz, 10V/m unmod. RMS, Criteria A
- EC/EN 61000-4-11:2004 Power Dips & Interruptions, >30%, 25 periods, Criteria C

Country Specific

- VCCI Class A (Japan Emissions)
- ACMA (C-Tick) (Australia Emissions)
- KCC Mark EMC Approval (Korea)

Telecom Standards

- EN/ETSI 300 386:2001 (EMC Telecommunications)
- EN/ETSI 300 019 (Environmental for Telecommunications)
- MEF9 and MEF14 certified for EPL, EVPL and ELAN

Summit X450a-48tDC, Summit X450a-24tDC, Summit X450a-24xDC, EPS-150DC and EPS-T2

 NEBS Level 1 Certified by MET labs in accordance with GR-1089-CORE, Issue 4, and GR-63-CORE, Issue 3 as defined in SR-3580 Issue 3 and includes all Verizon and AT&T Level-1 variations NEBS Level 3 compliant as defined in SR3580 in accordance with GR-1089 Issue 4 & GR-63 Issue 3 with exception to filter requirement

IEEE 802.3 Media Access Standards

- IEEE 802.3ab 1000BASE-T
- IEEE 802.3z 1000BASE-X
- IEEE 802.3ae 10GBASE-X
- IEEE 802.3an 10GBASE-T

Environmental Standards

- EN/ETSI 300 019-2-1 v2.1.2 (2000-09) -Class 1.2 Storage
- EN/ETSI 300 019-2-2 v2.1.2 (1999-09) -Class 2.3 Transportation
- EN/ETSI 300 019-2-3 v2.1.2 (2003-04) Class 3.1e Operational
- EN/ETSI 300 753 (1997-10) Acoustic Noise
- ASTM D3580 Random Vibration Unpackaged 1.5G

Supported Protocols and Standards

A list of supported protocols and standards is available on the Extreme Networks website at: http://www.extremenetworks.com/go/xos

Security

Common Criteria EAL3+

Warranty

- Ltd. 1-year on Hardware
- 90-days on Software
- For warranty details, visit www.extremenetworks.com/go/warranty

Accessories

Summit X450a Redundant Power Supply Units (PSUs)

EPS-500

EPS-500EPS-500 is the redundant AC Power Supply for higher power consuming AC PSU based switches including Power-over-Ethernet enabled switches. EPS-500 is 1RU height and works as a standalone. EPS-500 can be rack mounted in a regular 19 inch rack system. EPS-500 comes with a DC output cable to connect between the Summit switch and EPS-500.



Front View

Rear View

EPS-150DC and EPS-T2

EPS-150DC is the redundant DC Power Supply for DC PSU-based Summit switches. When installing it, the EPS-T2 power tray is required to rack-mount this external power supply. EPS-T2 power tray can take up to two EPS-150DC power modules, and each EPS-150DC works individually. EPS-150DC comes with DC output cable to connect between the Summit switch and EPS-150DC.



Redundant PSU Compatibility Matrix

Summit Switch Models	Part Number(s)	External Redundant PSU options
Summit X450a-24t	16151	EPS-500 external power supply (10911)
Summit X450a-48t	16157	EPS-500 external power supply (10911)
Summit X450a-24x	16155	EPS-500 external power supply (10911)
Summit X450a-24tDC	16153	EPS-150DC power module (10909) with EPS-T2 (10910)
Summit X450a-48tDC	16165	EPS-150DC power module (10909) with EPS-T2 (10910)
Summit X450a-24xDC	16159	EPS-150DC power module (10909) with EPS-T2 (10910)

Accessories

Power Supply Units

EPS-500

Dimensions and Weight

EPS-500

Height: 1.73 Inches/4.4 Cm
Width: 17.4 Inches/44 Cm
Depth: 7.6 Inches/19.3 Cm
Weight: 10.8 Lbs/4.9 Kg

Power

- Voltage Input Range: 90 264V
- Nominal Input Ratings: 100 240V-, 50 – 60Hz, 10A
- Line Frequency Range: 47 63 Hz
- Maximum Input Current: 5.75A at 115 VAC, 2.80A at 230 VAC
- Maximum Inrush Current: 30A at 115 VAC, 60A at 230 VAC

- Output: -50 VDC, 7.5A max, 375 Watts 12 VDC, 7.5A max, 90 Watts
- Power Supply Input Socket: IEC 320 C14
- Power Cord Input Plug: IEC 320 C13
- Heat Dissipation: 158W (539.1 BTU/h)
- Power Consumption: 659W (2448.6 BTU/h)

EPS-150DC

Dimensions and Weight

EPS-150DC

Height: 1.65 Inches/4.2 cm
Width: 3.74 Inches/9.5 cm
Depth: 10.12 Inches/25.7 cm
Weight: 3.76 Lbs/1.71 Kg

Power

- Voltage Input Range: -36 to -72VDC, 6.0A
- Input Current Rating: 5.5A @ -36VDC, 2.6A
 @ -72VDC
- Maximum Inrush Current: 20A@-48VDC, 40A @ -72VDC
- Efficiency: 75% with 100% load at 25° C
- Power Supply Input Socket: TYCO 206061-1
- Power Cord Input Plug: TYCO 206060-1
- Heat Dissipation: 45W (153.5 BTU/h)
- Power Consumption: 195W (665.4 BTU/h)

XGM2 Dual 10 Gigabit Ethernet Modules

XGM2 Dual 10 Gigabit Ethernet Module	XGM2-2bt	XGM2-2sf	XGM2-2xf	XGM2-2xn
Interface Type	10GBASE-T	SFP+	XFP	XENPAK
Supported Media	UTP	SFP+ Passive Copper SFP+ Optics	XFP Optics	XENPAK Optics
Distance	100 meters (Category 6a) 55 meters (Category 6 and 5e)	1-10 meters (Passive Copper) 300m-40km	300m-80km	300m-80km
Optics Support	N/A	10GBASE-SR/LR/LRM	10GBASE-SR/LR/ER/ZR	10GBASE-SR/LR/ER/ZR/LW

Ordering Information

Part			
Number	Name	Description	
16151	Summit X450a-24t	24 10/100/1000BASE-T; 4 unpopulated 1000 BASE-X SFP ports (shared); slot for XGM2 10 Gigabit Ethernet module; 2 SummitStack stacking ports; AC PSU; connector for EPS-500 external redundant PSU; ExtremeXOS Advanced Edge license	
16151T	Summit X450a-24t-TAA	U.S. Federal TAA; 24 10/100/1000BASE-T; 4 unpopulated 1000 BASE-X SFP ports; dual 10G option slot; 2 dedicated 10G stacking ports; AC PSU; connector for EPS-500 external redundant PSU; ExtremeXOS Advanced Edge license	
16153	Summit X450a-24tDC	24 10/100/1000BASE-T; 4 unpopulated 1000BASE-X SFP ports (shared); slot for XGM2 10 Gigabit Ethernet module; 2 SummitStack stacking ports; DC PSU; connector for EPS-150DC external redundant PSU; ExtremeXOS Advanced Edge license	
16153T	Summit X450a-24tDC-TAA	U.S. Federal TAA; 24 10/100/1000BASE-T; 4 unpopulated 1000BASE-X SFP ports; dual 10G option slot; 2 dedicated stacking ports; DC PSU; connector for EPS-150DC external redundant PSU; ExtremeXOS Advanced Edge license	
16157	Summit X450a-48t	48 10/100/1000BASE-T; 4 unpopulated 1000BASE-X SFP ports (shared); slot for XGM2 10 Gigabit Ethernet module; 2 SummitStack stacking ports; connector for EPS-500 external redundant PSU; ExtremeXOS Advanced Edge license	
16157T	Summit X450a-48t-TAA	U.S. Federal TAA; 48 10/100/1000BASE-T; 4 unpopulated 1000BASE-X SFP ports; dual 10G option slot; 2 dedicated 10G stacking ports; connector for EPS-500 external redundant PSU; ExtremeXOS Advanced Edge license	
16165	Summit X450a-48tDC	48 10/100/1000BASE-T; 4 unpopulated SFP ports (shared); slot for XGM2 10 Gigabit Ethernet module; 1 DC PSU; ExtremeXOS Advanced Edge license; connector for EPS-150DC external redundant PSU	
16155	Summit X450a-24x	24 1000BASE-X SFP ports; 4 10/100/1000BASE-T ports; slot for XGM2 10 Gigabit Ethernet module; 2 SummitStack stacking ports; 1 AC PSU; ExtremeXOS Advanced Edge license; connector for EPS-500 or EPS-LD external redundant PSU	
16155T	Summit X450a-24x-TAA	U.S. Federal TAA; 24 1000BASE-X SFP ports; 4 10/100/1000BASE-T ports; option slot for 10 Gigabit option card XGM2; 1 AC PSU; ExtremeXOS Advanced Edge license; connector for EPS-500 or EPS-LD external redundant PSU	
16159	Summit X450a-24xDC	24 1000BASE-X SFP; 4 10/100/1000BASE-T ports; option slot for XGM2 10 Gigabit Ethernet module; 1 DC PSU; ExtremeXOS Advanced Edge license; connector for EPS-150DC external redundant PSU	
16170	Summit X450 Core License	ExtremeXOS Core License for Summit X450-24x, Summit X450-24t, Summit X450a-24t/24tDC, Summit X450a-48t/48tDC and Summit X450a-24x/24xDC	
11011	Direct Attach Feature Pack	Direct Attach Feature Pack for Summit X450a/X460/X480, Summit X650 and BlackDiamond 8800 Series with ExtremeXOS 12.5.1 or Greater	
16112	XGM2-2xf	Option Card, Two Unpopulated 10 Gigabit XFP Slots, compatible with Summit X450e and Summit X450a	
16113	XGM2-2xn	Option Card, Two Unpopulated 10 Gigabit XENPAK Slots, compatible with Summit X450e and Summit X450a	
16114	XGM2-2sf	Option Card, two unpopulated 10 Gigabit SFP+ slots, compatible with Summit X350, Summit X450e, Summit X450a	
16115	XGM2-2bt	Option Card, two 10GBASE-T ports, compatible with Summit X350, Summit X450e, Summit X450a	
10909	EPS-150DC	External Power System Power Module for EPS-T, 150 Watts, Power cord ordered separately, DC Input	
10910	EPS-T2	External Power System Power Tray. Accepts up to two EPS-150DC Power Modules	
10911	EPS-500 External AC PSU	External Power System 500 Watts, Power cord ordered separately	
10110	SR XENPAK	10GBASE-SR XENPAK Transceiver. 850nm, up to 300m on Multi-mode Fiber, SC Connector	
10111	LR XENPAK	10GBASE-LR XENPAK Transceiver, 1310nm, up to 10km on Single-mode Fiber, SC Connector, Power cord ordered separately	

Ordering Information

Part		
Number	Name	Description
10112	ER XENPAK	10GBASE-ER XENPAK Transceiver, 1550nm, up to 40km on Single-mode Fiber, SC Connector
10113	ZR XENPAK	10GBASE-ZR XENPAK Transceiver, 1550nm, up to 80km on Single-mode Fiber, SC Connector
10114	LX4 XENPAK	10GBASE-LX4 XENPAK Transceiver, 1310nm, up to 300m on Multi-mode Fiber and up to 10 km on a Single-mode Fiber, SC Connector
10116E	LW XENPAK	10GBASE-LW (WAN PHY) XENPAK Transceiver, 1310nm, up to 10km on SMF, SC Connector
10121	SR XFP	10GBASE-SR XFP Transceiver, 850nm, up to 300m on Multimode Fiber, LC Connector
10122	LR XFP	10GBASE-LR XFP Transceiver, 1310nm, up to 10km on Single-mode Fiber, LC Connector
10124	ER XFP	10GBASE-ER XFP Transceiver, 1550nm up to 40km on Single-mode Fiber, LC Connector
10125	ZR XFP	10GBASE-ZR XFP Transceiver, 1550nm, up to 80km on Single-mode Fiber, LC Connector
10301	10GBASE-SR SFP+	10GBASE-SR SFP+, 850nm, LC Connector, transmission length of up to 300m on MMF
10302	10GBASE-LR SFP+	10GBASE-LR SFP+, 1310nm, LC Connector, transmission length of up to 10km on SMF
10303	SFP+ LRM Module	10 Gigabit Ethernet SFP+ module, 1310nm, legacy MMF 220m link, LC connector
10309	10GBASE-ER SFP+	10GBASE-ER SFP+, 1550nm, LC connector, transmission length of up to 40km on SMF
10304	10GBASE-CR SFP+ 1m	10GBASE-CR SFP+ pre-terminated twin-ax copper cable with link lengths of 1m
10305	10GBASE-CR SFP+ 3m	10GBASE-CR SFP+ pre-terminated twin-ax copper cable with link lengths of 3m
10306	10GBASE-CR SFP+ 5m	10GBASE-CR SFP+ pre-terminated twin-ax copper cable with link lengths of 5m
10307	10GBASE-CR SFP+ 10m	10GBASE-CR SFP+ pre-terminated twin-ax copper cable with link lengths of 10m
10051	SX SFP	1000BASE-SX SFP, LC Connector
10052	LX SFP	1000BASE-LX SFP, LC Connector
10053	ZX SFP	1000BASE-ZX SFP, Extra Long Distance SMF 70 km/21 dB Budget, LC Connector
10056	1000BX SFP BX-D	1000BASE-BX-D SFP, SMF (1490 nm TX/1310 nm RX Wavelength)
10057	1000BX SFP BX U	1000BASE-BX-U SFP, SMF (1310-nm TX/1490-nm RX Wavelength)
10060	100FX/1000LX SFP ¹	100FX/1000LX SFP, SMF, LC Connector (Requires MCP and 6dB Attenuator for 100FX-MMF Operation)
10063	100FX SFP ²	100FX SFP, MMF, LC Connector
10064	LX100 SFP	1000BASE-LX100 SFP, Extra Long Distance SMF 100 km/30dB Budget, LC Connector
10065	10/100/1000BASE-T SFP ³	10/100/1000BASE-T, SFP, CAT 5 cable 100m, RJ-45 Connector
16106	Stacking Cable, 0.5M	SummitStack/UniStack™ Stacking Cable, 0.5M
16107	Stacking Cable, 1.5M	SummitStack/UniStack Stacking Cable, 1.5M
16108	Stacking Cable, 3.0M	SummitStack/UniStack Stacking Cable, 3.0M
16105	Stacking Cable, 5.0M ⁴	SummitStack Stacking Cable, 5.0M

Compatible with Summit X450a-24tDC, Summit X450a-48tDC and Summit X450a-24xDC

Not supported when using with Summit X650 and UniStack



Make Your Network Mobile

Corporate and North America Extreme Networks, Inc. 3585 Monroe Street Santa Clara, CA 95051 USA Phone +1 408 579 2800

Europe, Middle East, Africa and South America

Asia Pacific Phone +65 6836 5437 Phone +31 30 800 5100

Japan Phone +81 3 5842 4011

extremenetworks.com

Compatible with Summit X450a-24t, Summit X450a-48t and Summit X450a-24x
Not supported on Combo ports for Summit X450, Summit X450a and Summit X450e